

Identifying Energy Efficiency Opportunities in Mozambique

This report was developed by ICF International under USAID's Energy Efficiency for Clean Development Program (EECDP), a Leader with Associate Cooperative Agreement. EECDP promotes sustained and achievable reductions in energy use and associated greenhouse gas (GHG) emissions through analysis and capacity building. Since 2011, EECDP has worked with USAID missions globally on projects addressing key questions and critical barriers around energy efficiency to enable strategies that can be expanded across countries and regions. Project locations include Bangladesh, El Salvador, Ghana, Indonesia, Kazakhstan, Mexico, Mozambique, South Africa, and Tanzania.

EXECUTIVE SUMMARY

Over the last several decades, energy efficiency and response have become essential cornerstones of clean energy strategies in mature markets. If deployed as a "first fuel" at a large scale, energy efficiency can keep demand growth manageable and allow clean energy sources to achieve rising market shares. When used to lower peak demand, energy efficiency and demand response (i.e. curtailing or shifting periods of energy consumption) are also less expensive than most supply options. In the utility industry, these opportunities are referred to as demand-side management (DSM) programs since they displace the need to purchase more power or build new power plants—considered supply side resources.

DSM strategies can ensure lower customer bills, lower total system costs (which means lower rates over time), lower total emissions, and improved system reliability and resiliency.

A fundamental barrier to wider adoption of DSM measures in developing countries is the difficulty of selecting high-impact measures and designing the corresponding implementation strategies, while addressing significant development-related market barriers. Using a data-driven approach, the ICF team developed a methodology to evaluate the viability of energy efficiency programs using information on country-specific indicators and fundamental building blocks for energy efficiency. Through discussions and reviews with local stakeholders, along with research and the construction of an extensive database of energyefficient technologies specific to Mozambique, the ICF team profiled the applicability and viability of opportunities to scale up energy efficiency.

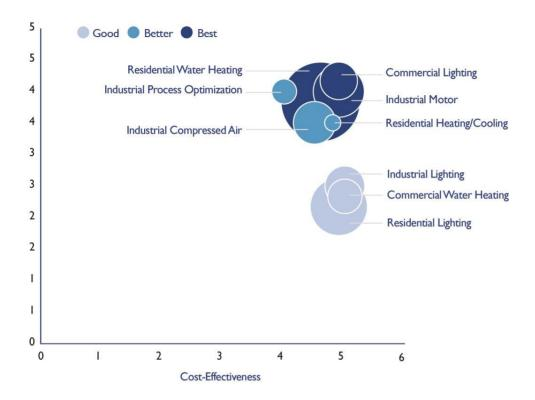
The most promising program areas for Mozambique are listed in Exhibit 1, below. The energy efficiency programs for commercial lighting, residential water heating, and industrial motors are the most cost-effective and have the highest likelihood of successful implementation (upper-right side of chart) All of the programs listed in Exhibit 1 are included in the Top 10 and, therefore, would be worthwhile and cost-effective pursuits.







Exhibit 1: Top 10 energy efficiency opportunities for Mozambique



INTRODUCTION

Under USAID's Energy Efficiency for Clean Development Program (EECDP), ICF conducted the Energy Efficiency Opportunity Study. Energy efficiency holds great potential to contribute to development objectives and key policy priorities in Policy priorities markets. emerging include expanding energy access and enabling low emission development. Strategies promoting sustainable social and economic development while reducing greenhouse gas (GHG) emissions. This study develops a rapid assessment methodology for identifying the programs and measures with the greatest likelihood of costeffectively lowering energy demand through efficiency. Reducing the amount of electricity required to satisfy the energy needs of homes, offices, schools, hospitals, and other buildings directly supports low emission development.

Through strong efficiency, power supplies can be stretched to serve more of the population, costs to upgrade transmission and distribution systems can be reduced, and families and businesses can save money on their utility bills. The Opportunity Study gives the policy makers of Mozambique information and tools to make decisions on energy efficiency policy and future program deployment.

In Mozambique, USAID's five-year development strategy is focused on several objectives, including accelerating resilient broad-based growth. USAID is working to support Mozambique in attracting investment in new businesses to create jobs, and improving the management of natural resources. Improved energy efficiency can support a more stable power sector, attracting businesses that rely on consistent power, like manufacturing. Efficiency also opens up new business opportunities for equipment and services. To convince policymakers to pursue improved energy efficiency, it is critical to







not only connect efficiency to advancing these other priorities, but to also identify which energy efficiency programs and policies will have the greatest impact for the least cost.

The significant variability between countries in terms of energy tariffs and subsidies, energy intensity, and market development, means that energy efficiency measures that work well in one location do not necessarily work well in another. The uncertainty over what strategies to invest in can cause efficiency to be deprioritized in favor of policy and program solutions that are better understood. Improved understanding of the opportunities for scaling up energy efficiency in specific markets is also required build the necessary enabling infrastructure within policy, financing, and commercial sectors for sustainable growth.

METHODOLOGY

Energy efficiency concepts and programs have been implemented for some time in Mozambique and have built up some of the important market infrastructure needed to support future programs and greater impact. In order to identify the energy efficiency programs that represent the best investments in Mozambique today, three sets of data were considered: (1) the enabling environment (i.e. "energy efficiency building blocks"), (2) the applicability of energy efficiency measures (i.e. country-specific indicators), and (3) cost and savings information. Only when using all three of these sets of data together, is it possible to integrate energy efficiency into the full scope of energyrelated decisions being made in emerging markets. Elements of the framework are described in more detail in the following sections.

The research team developed the USAID Opportunity Assessment Tool using Microsoft Excel to create a simple visual way to record information collected for each data set, and to identify energy efficiency programs with the highest potential for, and likelihood of success. The user-friendly tool is designed for USAID and local stakeholders

implementing programs in developing countries. Users can select their country in step 1, and then proceed through two additional steps to determine country-specific energy efficiency program recommendations. The assessment includes scoring the country-specific indicators for each program under consideration, and evaluating the building blocks for energy efficiency through a standard set of questions.

The ICF team held conversation with 8 key stakeholders through in-country meetings in October 2015: The Mozambique Chamber of Commerce, The Mozambique Transmission Company (MOTRACO), CTA (Confederation of Economic Associations Mozambique) with Barclays Bank, EDM (Electricidade de Moçambique E.P.), FUNAE (Mozambique National Fund for Rural Electrification), **USAID** Mozambique. Mozambique Ministry of Energy and Resources, and Eduardo Mondlane University. A description of each organization and list of associated contacts can be found in Appendix A. The stakeholders and ICF team discussed energy efficiency opportunities, financing avenues, and previous efficiency-related initiatives, such as free audits for industrial facilities. They also described barriers for energy efficiency programs, relaying concerns about market conditions, the quality of electricity service, capacity building, and described previously implemented energy efficiency programs for CFL lighting. In June 2016, the ICF team returned to Mozambique to meet with stakeholders a second time to present preliminary findings and collect feedback on assumptions and the functionality of the tool.

Cost and Savings Information

The explicit costs and energy savings of energy efficiency measures and programs are required to compare and calculate the technical potential of programs. To do this, the ICF team created a database of costs specific to Mozambique using literature review, conversations with key stakeholders, released utility evaluation reports, case studies, and direct documentation of consumer



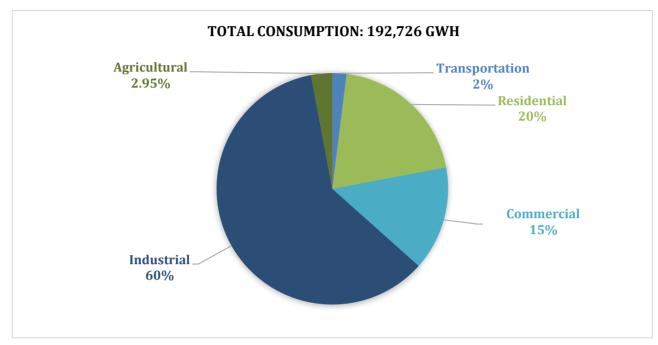


Figure 1. 2013 Energy Consumption (GWh) by Sector in Mozambique

Source: International Energy Agency

costs. Consumer costs were documented from instore visits to hardware stores and equipment suppliers for products such as commercial and residential HVAC and lighting, residential water heating, refrigeration, and industrial compressed air. The energy at the sector- and end-use levels (e.g. industrial motors, residential lighting) was also researched to ensure that the savings associated with individual measures were properly allocated and could be compared against total consumption (see Figure 1). Using cost, Savings, and consumption data, the Opportunity Assessment Tool creates a ranking of energy efficiency programs by levelized cost. These costs are designed to compare to the standard rate or tariff in the country to show how costs for energy efficiency compare to those for increased generation when deciding how to meet energy demand. Note that these costs are exclusive of any program or administrative expenses and only represent the cost-effectiveness of the energy savings measures included in the program.

Country-Specific Indicators

Critical factors that contribute to the feasibility and impact of individual energy efficiency programs vary on a country-by-country basis. These factors include the price and accessibility of technologies, the expertise of the service industry to install and maintain equipment, and the level of acceptance among the population to spend money on efficiency. Due to the importance of these factors to the success of programs, it is essential to develop a set of indicators to help identify programs with the highest likelihood of achievement.

The ICF team developed an approach to judge the applicability and market-readiness of a given program across six dimensions using a 1 to 5 score. As an example, in a country where compact fluorescent (CFL) lighting has already saturated the market, the indicator for a program focused on CFL lighting would be low due to the lack of market transformation potential and additional savings opportunities (Eskom, 2011). When scoring programs it is critical to gather information through



direct conversations with stakeholders on the ground in addition to literature reviews. While not an exact science, the scores should represent the best available information and understanding of the market at a particular point in time. As discussed later in this paper, country-specific indicators are one of the areas that can be modified as markets change to reflect different, and hopefully more

complex program opportunities with greater impact can be seen in Table 1.

Once the assessment tool has identified energy efficiency programs which are cost-effective in a specific country, each program is scored on the viability of implementation. This shifts the focus onto those programs which have a high chance for success in a particular marketplace. Table 2 displays the programs assessed for Mozambique.

Table 1. Country-Specific Indicators in USAID Energy Efficiency Assessment Tool for Mozambique

Indicator	Description
Market Transformation Potential	The potential for programs to influence their relevant market channels over the long run (e.g., the extent to which the program may change retailer stocking practices over time) and the likelihood of changing purchasing decisions (e.g., the probability that consumers would be energy-efficiency products once a financial incentive is no longer available).
Political Feasibility	How likely local utility and government stakeholders are to accept and support the program. Without buy in from key stakeholders, a program is likely to never make it out of the planning stage. This may be affected by key stakeholders having backed a similar program in the past that did not have positive results.
Program Complexity	Marketing, administration, and evaluation burden all add to the complexity of implementing programs. This factor is evaluated based on available resources, experience, and expertise in these areas. The score could be high if a particular country has implemented similar programs recently that can be leveraged when implementing a new activity.
Environmental Aspects	The lifecycle impact of the program on waste, water use, and emissions. For example, if facilities and infrastructure for recycling CFL lamps are not present in the country, a CFL lighting program may score poorly in that country.
Economic Aspects	The potential to increase jobs and development of the local manufacturing industry. If, as a part of the program, manufacturing demand is increased or jobs are created as people are needed for energy audits or installations, this score will be high.
Equity / Affordability	How a program would perform in providing DSM options to customer class within each of its target sectors. The score relates to the relative benefit to one particular market segment over another and if the cost associated with the program to the end user is affordable given their income level



Table 2. Programs Analyzed for Mozambique

Program	Technologies Included		
Residential Lighting	Combination of LED and CFL screw and pin-based lighting.		
Residential Water Heating	Solar water heater electric tankless water heater, low flow showerheads, and tank insulation.		
Residential Heating/Cooling	Efficient heat pumps and heat pumps with VRF technology		
Residential Appliances	Efficient refrigerators		
Commercial Refrigeration	High efficiency freezers, refrigerated vending machines, multi-deck coolers and reach-in coolers.		
Commercial Lighting	Fluorescent and LED linear and downlight fixtures (e.g., T8, T5 and LED downlight fixtures).		
Industrial Motor	Proper sizing of motors, optimized drives, high efficiency motors, variable frequency drive (VFD) retrofits.		
Industrial Compressed Air	Power factor optimizers, air compressor controls (demand controls), VFD compressors, compressor leak reduction		
Industrial Process Optimization	Process piping insulation, heat recovery systems, energy management systems, automated temperature controls, and heat pumps for process water heating.		
Commercial Heating/Cooling	Efficient packaged and split system air conditioners, dual enthalpy economizers, chiller systems variable speed drives (VSD), building energy management systems, and design assistance for new construction projects.		
Commercial Water Heating	Drainwater heat recovery, tankless water heaters, solar water heaters, commercial heat pump water heaters, low flow faucets, tank insulation, and pipe insulation.		
Commercial Appliances	High efficiency cooking equipment: fryers, griddles, hot food holding cabinets, and steamers.		
Home Retrofit	Whole home improvements: air sealing, roof insulation, window shades, double glazed windows (low SHGC) and high performance new homes.		
Industrial Lighting	Fluorescent and LED linear and downlight fixtures (e.g., T8, T5 and LED downlight fixtures).		



Building Blocks for Energy Efficiency

An enabling market environment significantly improves the opportunity for success and long-term impact of individual energy efficiency programs, as well as the continued uptake of related practices and technologies, as discussed above under *Country-Specific Indicators*. The team categorized influential market conditions for energy efficiency into six building blocks developed by ICF (IEA 2010). While there are certainly additional factors that lead to strong country-level support for efficiency, these non-country-specific building blocks were selected as the most relevant for project-level success (Watson et al 2015).

Strengthening the market through each of these building blocks promotes market transformation and scaling of energy efficiency by clearing away many of the typical barriers. Market characteristics associated with strong energy efficiency include policies, easily accessible information, and technical expertise (RCEEE 2015). Each of the six areas are equal in importance and no specific order to their development is required. A careful assessment of the available opportunities to strengthen each of these areas can result in needed infrastructure and support to energy efficiency activities and lead to greater impacts for energy savings and emission reductions.

Skilled Workforce represents the presence of a local network that can support the important processes of identifying and implementing energy efficiency improvements. An effective network includes trained professionals to perform energy audits for residential, commercial, and industrial buildings, as well as technicians to install and service energy-efficient equipment and building components (e.g. energy management systems, lighting, windows, and insulation). This network should also include mechanisms to provide workforce training and certifications that help the service and professional industries keep pace with technical and strategic advances in energy efficiency.

- Financing Support refers to recognition among banks and other lenders of the return on investment available through energy efficiency. Despite their low cost, many efficiency measures to upgrade buildings, for example, can lead to significantly lower operating costs when electricity tariffs are high. Owners are paid a profit over time, to use in paying back the loan and making further investments in their businesses. Loans and other means of financing support help consumers save money while also decreasing the need of governments to invest in new power generation.
- Public Awareness of energy efficiency and understanding that efficiency means getting the same level of service with less energy, is a fundamental building block for markets. Energy efficiency is primarily paid for through consumers—homeowners. businesses. and manufacturers, as well as the public sector. Their investments improve the efficiency of homes, buildings, plants, agriculture processing, and even street lighting. It is important that consumers are not only aware of the cost and environmental savings that efficiency provides, but also know about strategies to best improve efficiency in the buildings and services they can have the ability to impact.
- Regulatory Mechanisms and policies that support energy efficiency include building energy codes, product and appliance standards, requirements for energy audits, and national or regional energy efficiency targets. These are effective at influencing the market to adopt efficiency technologies, building designs, and operating practices. Standards also set a baseline that can drive costs to become more affordable by establishing a reliable market for these products, and incentivizing manufacturers to invest locally.
- Smart Incentives include subsidies or rebates offered to encourage the purchase and installation of energy-efficient products or the purchase of a service to promote efficiency, such as a building audit. Incentives are particularly effective when promoting new or unfamiliar technologies and related services. Energy-efficient products often enter the market with a higher initial cost even



though they offer greater cost savings over time. Smart incentives can influence skeptical customers to try out products and services, and then be phased out as those technologies and strategies become more accepted and consumers have a greater understanding of their value.

• Technology Development is critical to sustainable market transformation for efficiency. In order for efficient products to be purchased, they must be easily identifiable, deliver consistent quality, and not be cost prohibitive. The necessary infrastructure for producing, testing, and labeling quality products needs to be in place for this to be ensured. This can include in-country testing and labeling protocols and programs, or the adoption of a regional program that can be enforced within the country. Promoting the energy-efficient technologies and labels, and showcasing country-specific application of technologies, are all important components of an effective program.

RESULTS

After completing the steps of the assessment framework (i.e. cost/savings information, indicators, and building blocks), a clear picture emerges of the top 10 energy efficiency programs that have the greatest chance of success and impact in Mozambique and are, therefore, the best investments at this time. The tool uses simple graphics to display this information and help users determine the most suitable energy efficiency program to pursue under different market conditions.

Country Assessment

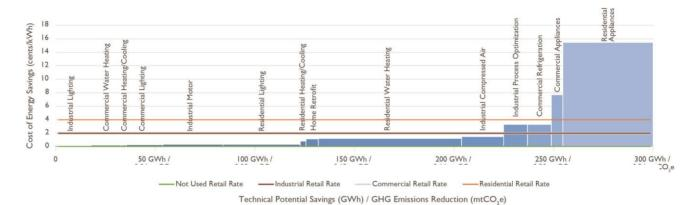
The assessment framework is captured in a user-friendly tool designed to be used by USAID and local stakeholders working in developing countries. Step 1 of the tool involves selecting Mozambique from the list of countries currently available in the tool (see Figure 3).

Energy Efficiency Opportunity Assessment 1. Country Country South Africa ← Select Country Selection 2. EE Building Countries currently available in this tool **Block Assessment** 3. Country-level Indicators 4. Top EE Opportunities ■ Back
 ■ Next D Calculator Version: A1

Figure 2. Step 1 of USAID Energy Efficiency Assessment Tool and workflow description



Figure 3. Energy efficiency program load curve for Mozambique



Once a country is selected, and the cost and savings data is entered, the tool generates a graph ranking energy efficiency programs using costs and savings estimates and sector-level and end use consumption.

The distribution in the graph shows which programs have the lowest cost and the largest impact, thus being the most cost-effective if no barriers were present in the market. Programs are designed to either promote individual measures, such as industrial motors, or bundles of related measures, such as various residential appliances.

Costs are defined in terms of costs per kWh saved. Measures estimated to deliver large energy savings for little investment are shown as low bars, close to the "0" axis. Impact is based on energy savings estimates, as well as sector-level and end use consumption to determine the potential for savings.

Stakeholders can use the graph to compare the cost of energy savings for these programs to the standard rate or tariff in the country to show how competitive energy efficiency is when compared to increased generation. Note, these costs are exclusive of any program or administrative costs

and only represent the cost-effectiveness of the energy savings measures included.

The tool provides descriptions of activities that represent market readiness under each of the six building block areas to allow the user to make an assessment (see Figure 5). These activities can be customized by users of the tool as the market changes over time. Results can be used to support activities to strengthen key areas of support for energy efficiency in the market.

Indicator scoring for individual energy efficiency programs uses a scale of one (1) to five (5), with five (5) representing the highest probability of success for a program within a given indicator, and one (1) representing the lowest or no probability of achieving positive outcomes for a given indicator (see Figure 6). These are subjective scores and are intended to be sensitive to shifts and changes in the marketplace. The current scoring is based on both discussions with stakeholders regarding the performance of past programs, and a country-specific literature review. Moving forward, these indicators can be scored directly by stakeholder who are working in these markets.



Figure 5. Answers in the Assessment tool to questions about barriers within each

#	Building Block Present?	Building Block Description			
Skille	illed Workforce				
1	No	Trained professionals that focus on identifying energy efficiency opportunities (Ex: energy auditors or home energy raters)			
2	No	Network of actors in government, utility, and private sector are well connected and able to work together to deliver energy efficiency programs			
3	No	Energy Services Companies (ESCOs) exist and energy performance contracts are able to be contractually upheld under current regulatory framework			
4	No	Government and/or industry effort to collect and maintain inventory of energy efficient technologies exists			
5	No	Standard training or certification exists for performing energy efficiency assessments in buildings			
6	No	Standard training and certification for performing energy efficiency assessments is widely adhered to			
7	No	Tools and models to analyze energy efficiency opportunities are available to energy professionals			
8	No	Tools and models to analyze energy efficiency opportunities are available to financial professionals			
Finan	cing Support				
9	No	Significant funding for energy efficiency measures			
10	No	Consumers are not discouraged by high initial cost of implementation of energy efficiency measures			
11	No	Energy efficiency perceived as low risk/high return investment			
12	No	Government incentives to buy down first cost of new technologies exists			
Public	c Awareness				
13	No	Customer awareness level of energy efficiency programs (incentive offerings) already in place is high			
14	No	Consumers have previous positive experience with energy-efficient products achieving marketed claims			
15	No	High consumer/purchaser knowledge of energy efficiency - allows customer to make informed decisions when purchasing products			
16	Yes	Current energy efficiency programs are accessible to and positively affect all levels of income			
Regu	latory Mechan	isms			
17	No	EE legislation to leverage municipalities and companies to implement energy efficiency			
18	Yes	Country/utilities have clear short and long term goals for energy development/expansion			
19	No	Building energy codes for commercial/residential buildings have compliance mechanisms in place			
20	No	Building energy codes for commercial/residential buildings exist			
21	No	Energy Efficiency contributes to local/regional plans such as Low Emission Development plans (LEDs)			
22	No	Energy prices reflect true cost of production, procurement, and transmission (i.e. not subsidized)			
23	No	Mechanisms in place to assist on this issue of those financing the energy efficiency measures (e.g. building owners) paying cost, but only users benefiting (e.g. tenets)			
24	No	Limited taxes or tariffs are collected on the import of energy-efficient products, keeping prices reasonable			
25	Yes	Governmental functions operate independently of energy sales (i.e. municipalities and governments are not dependent on energy sales)			
Smar	t Incentives				
26	No	Residential demand side management programs with incentives exist			
27	No	Commercial demand side management programs with incentives exist			
28	No	Industrial demand side management programs with incentives exist			
29	No	Tax incentives for purchasing specific energy-efficient products exist			
Techr	nology Develo	pment			
30	No	Testing facilities for energy-efficient products exist in country/region			
31	No	Appliance energy rating standards exist and are complied with			
32	No	Non-energy benefits (i.e. cascading benefits of utility bill reduction, avoided emissions, job creation) are included in EE planning and cost-effectiveness			
33	Yes	EE measures capable of modifying market behavior even after incentives are removed			



Figure 6. Scoring energy efficiency indicators by program for Mozambique

Program Name	Market Transformation Potential	Political Feasibility	Program Complexity	Environmental Aspects	Economic Aspects	Equity
Residential Lighting	2	1	1	1	3	5
Residential Water Heating	2	5	4	4	5	3
Residential Heating/Cooling	2	4	3	4	5	3
Residential Appliances	2	5	3	3	2	2
Commercial Refrigeration	2	2	1	3	2	1
Commercial Lighting	5	5	4	3	4	4
Industrial Motor	4	4	3	5	4	4
Industrial Compressed Air	4	2	3	5	3	4
Industrial Process Optimization	5	4	4	3	4	4
Commercial Heating/Cooling	3	2	1	3	3	2
Commercial Water Heating	3	2	1	3	3	2
Commercial Appliances	1	1	1	1	1	1
Home retrofit	4	3	3	4	4	2
Industrial Lighting	3	2	3	2	3	2



Energy Efficiency Building Block Results

The results of the building block assessment for Mozambique are displayed in Figure 7 below. Areas that are well-developed in the marketplace and have few barriers are marked further from the center of the chart.

For Mozambique, skilled workforce, smart incentives, and financing support round out the bottom of the list, where much work is needed to build infrastructure that promotes energy efficiency. Examples of improvements that can be made to strengthen these building blocks include training programs for energy efficiency professionals, developing incentive programs for energy efficient products and working with lenders to finance energy-efficiency projects.

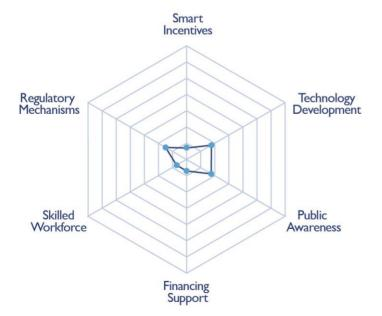
The remaining three building blocks do not fare much better - there is room for improvement in technology development, public awareness, and regulatory mechanisms in Mozambique.

Top 10 Energy Efficiency Program Results ("Opportunities")

To advance energy efficiency under current market conditions, the Opportunity Assessment Tool identifies ten programs with significant potential for impact. Figure 8 shows the cost-effectiveness of each program on the horizontal axis, and the likelihood of success (based on indicator ratings) on the vertical axis. The diameter of each circle represents the amount of energy savings associated with each opportunity. These top 10 opportunities combine the results of the cost-effectiveness calculations and energy efficiency indicators in a three-dimensional view of how energy efficiency program options perform in a specific type of developing country market.

Each of the energy efficiency opportunities listed deserves consideration for implementation as they all represent proven, cost-effective strategies. However, to simplify the selection of which energy efficiency opportunities to pursue, they have been color-coded for quick assessment as good, better and best.

Figure 7. Building blocks for energy efficiency achievement in Mozambique





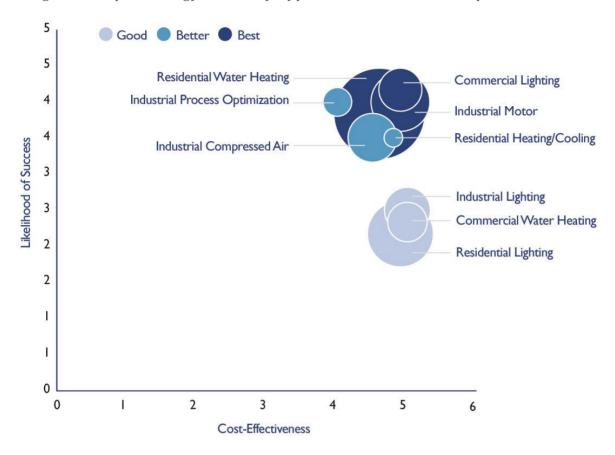


Figure 8. Top 10 energy efficiency opportunities for Mozambique

For Mozambique, industrial motors, commercial lighting, and residential water heating programs rise to the top of the list as being both cost-effective and having a high likelihood to succeed given the indicators and building blocks in place in Mozambique. In particular, residential water heating has a large energy savings (and therefore GHG emission reduction) opportunity and can be highly successful as chance of receiving political support is high due to the associated visibility with stakeholders.

Two types of support need to be provided as next steps to pursue one of these top 10 highly impactful programs: (1) technical program design support, and (2) account management implementation support.

First, technical program design needs to be performed to take this analysis to a level of specificity that could be used within a particular region of Mozambique. This technical program design includes advancing one step beyond the technical energy efficiency potential calculated in this report, to calculate achievable energy efficiency potential. From this potential, incentive levels or cost-levels that can be borne by program are then calculated and a program offering is designed.

Second, account management support includes stakeholder engagement, such as advertising and engaging with business/building owners involved in the relevant program sector, can be determined. Program design also includes a process for approving and documenting projects that come through the program, along with aggregating energy and emissions savings from the program.



Other stakeholders involved in this process include provincial governments (to see if their current initiatives align) and EDM (as they have just begun to run a direct install lighting program).

If pursuing programs in the industrial sector, the Ministry of Energy and Resources along with the University of Eduardo Mondlane have performed trainings in the past that focused on the operations of industrial facilities that led to extremely large energy savings, but stopped due to a lack of funding.

Discussion

In Mozambique, USAID has identified a large number of critical development issues, including extreme poverty, weak democracy, low institutional capacity and agricultural productivity, environmental threats, job availability for youth, and an increasing gender gap. In response, one of USAID's objectives is to accelerate resilient broad-based economic growth. Energy efficiency can help.

Increasing energy efficiency as a core element of sustainable economic growth programs ensures that businesses can access modern equipment and technology. It means potential investors will see technical capacity in the market to support cost-effective management of their buildings and manufacturing plants. And new business and industries will develop around opportunities created through the demand for energy efficiency.

Efficiency is implemented through trainings and skill development, investment by businesses and homeowners in new technology, and the creation of new services. Not only are energy efficiency programs investments in reducing energy demand, they are investments in local businesses and long-term jobs.

The main challenge for the Government of Mozambique in capturing these benefits, particularly through policy, is the need for data and analysis to assist with evidence-based decision-making. The need for a rapid and reliable assessment of the energy efficiency opportunity is the driving force behind this Opportunity Study. The project in

Mozambique specifically focused on developing a methodology for prioritizing potential measures and programs to uncover those which can deliver the greatest impact for the least cost.

This analysis, including the application of the tool, does not replace a comprehensive energy efficiency potential study, nor capture all of the barriers to implementation for energy efficiency programs. By identifying the top ten energy efficiency opportunities in Mozambique, the goal is to bring energy efficiency into the conversation on power sector planning and economic development. By communicating the scale of potential impact and focusing on a small set of areas where success is likely to be achieved, the results empower further action and cost-effective next steps for program design.

For future programming, the ICF team designed the tool to be updated to reflect changes in areas of the that support improved market successful implementation of energy efficiency (i.e. "Building Blocks"). Modifying the tool to reflect newly available financing or a reduction in the price difference between an energy efficient product and its conventional counterpart, for example, will shift the likelihood of success for some measures. Over time, strengthening of the building blocks will enable more sophisticated and sustainable energy efficiency programs to be successful, and enable efficiency programs to have a larger impact across the market on electricity demand, greenhouse gas (GHG) emissions, job growth, and general economic development.

DISCLAIMER

This report was developed by ICF under the Energy Efficiency for Clean Development Program (EECDP), a United States Agency for International Development (USAID) Leader with Associate Cooperative Agreement, and may not necessarily reflect the views of USAID or the United States Government.



REFERENCES

Eskom. 2011. Energy Efficiency and Demand Side Management Program Evaluation Guideline Proposal. Pretoria: University of Pretoria.

IEA. 2010. Energy Efficiency Governance Handbook. Paris: International Energy Agency.

Watson, A., Bracho, R., Romero, R, Mercer, M. 2015. *Renewable Energy Opportunity Assessment for USAID Mexico*. Golden, CO: National Renewable Energy Laboratory. http://www.nrel.gov/docs/fy16osti/65016.pdf

RCEEE 2015. Arab Future Energy Index (AFEX)
Energy Efficiency 2015. Cairo: Regional Center for
Renewable Energy and Energy Efficiency.
http://www.rcreee.org/sites/default/files/afex_ee_20
15_engish_web_0.pdf

USAID/Mozambique 2014. *Country Development Cooperation Strategy (CDCS) 2014-2018*. https://www.usaid.gov/sites/default/files/documents/1860/Mozambique%20Revised%20CDCS%20-%2 OApril%20-2015.pdf

Additional cost and savings references included in the tool itself.

APPENDIX A

The ICF team met with public and private organizations that had a significant role in previous energy efficiency efforts or impact on shaping future energy efficiency programs. These meetings were facilitated with an in-country contact at Manoa Holdings (Pty) Ltd, an energy efficiency contractor.



Table 3. USAID In-Country Meetings with Mozambique Stakeholders, October 2015

Organization	Contacts	Description
The Mozambique Chamber of Commerce	Julião Dimande, PresidentManuel Notiça	Organization of business and companies that promote local and foreign trade. Membership includes agriculture, fishing, tourism, insurance, health, industrial, banks, transport, services and foreign trade enterprises.
The Mozambique Transmission Company (MOTRACO)	Higino Fabião, General Manager	Transmission Company that supplies and transfers power to and from utilities, handles international transmission upgrades and improvements
CTA (Confederation of Economic Associations Mozambique) with Barclays Bank	 Eduardo Macuácua, Consulting Mechanism Eduardo Sengo, Economic Adviser 	Public/private partnership of 114 associations that lobbies for business needs across all sectors
EDM (Electricidade de Moçambique E.P.)	Manuela de Jesus Checo, Director	Generates, transmits, and distributes electricity in Mozambique. Financed a pilot project – CFL lighting replacement in Nampula Province (northern Mozambique).
FUNAE (Mozambique National Fund for Rural Electrification)	 Constantino Cachela, Advisor of the Board Celson Cossa, Solar and Wind Systems Division 	Solar Energy Equipment Supplier, a public/government entity focused on rural electrification
USAID Mozambique	 Valerie A. Laboy, Economic Officer Amanda Fong, Private Enterprise Expert, Agriculture Team 	USAID Mission in Mozambique works with Mozambicans on many efforts that include economic growth and trade and environmental programs.
Mozambique Ministry of Energy and Resources	Marcelina MataveiaMarta PenicelaMiserio Banze	Ministry recently merged. Implemented an industrial energy efficiency program in late the 1990s to early 2000s.
Eduardo Mondlane University	Alberto Júlio Tsamba, Dean	Implemented industrial energy efficiency capacity building program in the late 1990s to early 2000s